
- Or ill Along rossroads Quilt Along



Fabric Requirements

Download #1

You can help by donating to March of Dimes®: www.FatQuarterShop.com/Crossroads



Finished size: 66 1/2" x 84 1/2"

wyswads Quilt Alor



Fabric Requirements

You can help by donating to March of Dimes®: www.FatQuarterShop.com/Crossroads

Fabric Requirements for Blocks:

1/3 yard each of the following for Blocks:



20264-16



20260-12



20264-17



20268-17



20261-15









20268-13



20261-18



20267-18

Fat Quarter each of the following for Chain Blocks and Half Square Triangle Border:



20260-11









20262-11



20263-11



20265-11



20267-11


3 ½ yards for Background:

20199-84

Fabric Requirements for Finishing:

¾ yard for Third Border:

1 ²/₃ yards for Sashing & Fourth Border:



20267-13

¾ yard for Fifth Border:



34 yard for Binding:



20261-11

20262-11

One spool of Aurifil 2000

20268-15



One roll 2" Half Square Triangle Paper Triangles on a Roll #H200



Fabric Requirements for Backing:

1 ¼ yards

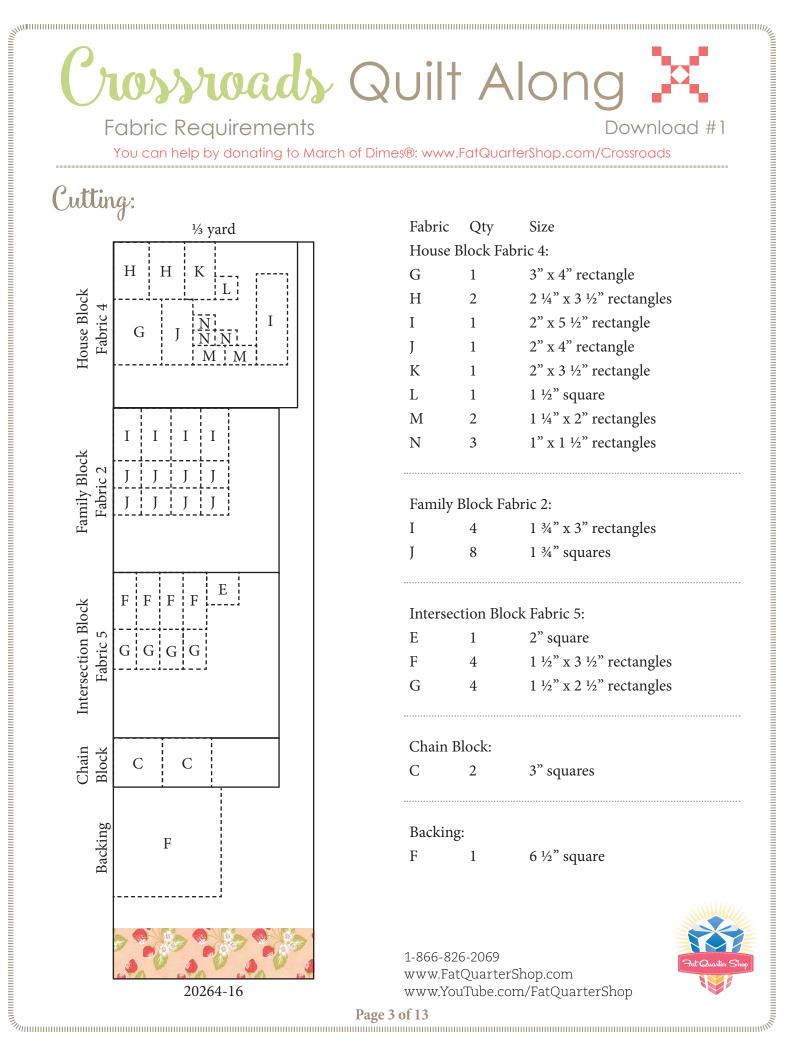




20199-84

20261-14





	1-866-826-2069
	www.FatQuarterShop.com
6	www.YouTube.com/FatOuart

Fabric	Qty	Size
House Block Fabric 4:		
G	1	3" x 4" rectangle
Н	2	2 ¼" x 3 ½" rectangles
I	1	2" x 5 ½" rectangle
J	1	2" x 4" rectangle
K	1	2" x 3 ½" rectangle
L	1	1½" square
M	2	1 ¼" x 2" rectangles
N	3	1" x 1 ½" rectangles

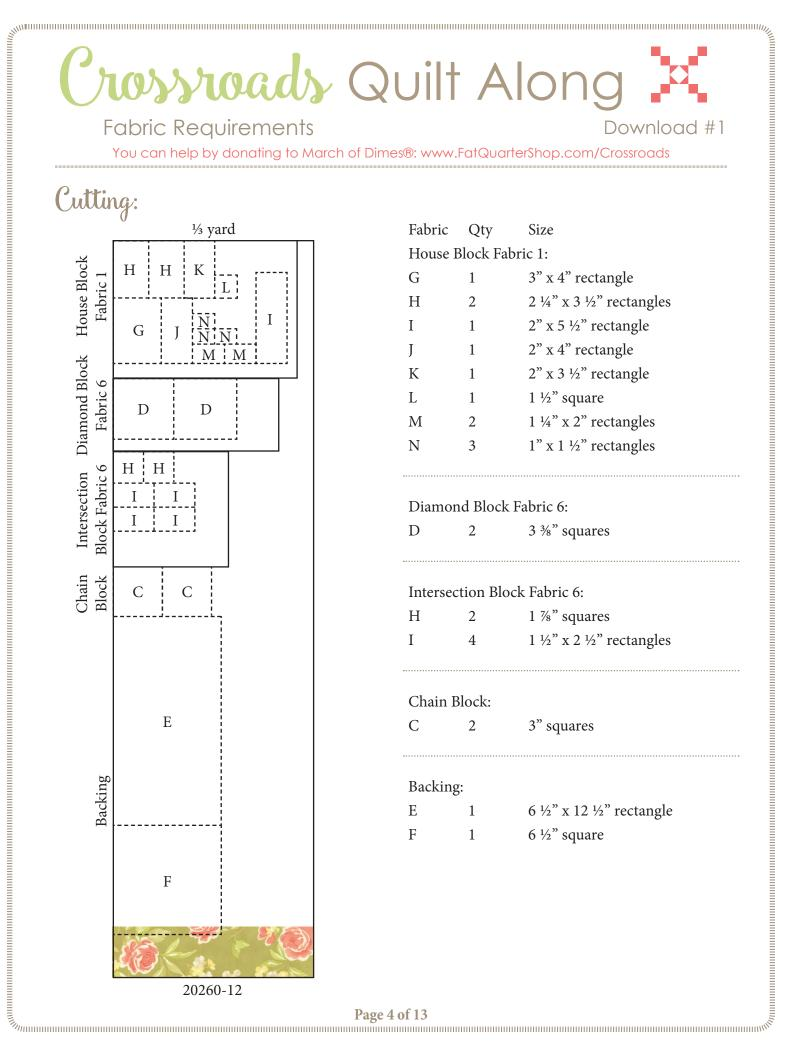
I	4	1 ¾" x 3" rectangles
Ţ	8	1 3/4" squares

E	1	2" square
F	4	1 ½" x 3 ½" rectangles
G	4	1 ½" x 2 ½" rectangles

C	2	3" squares

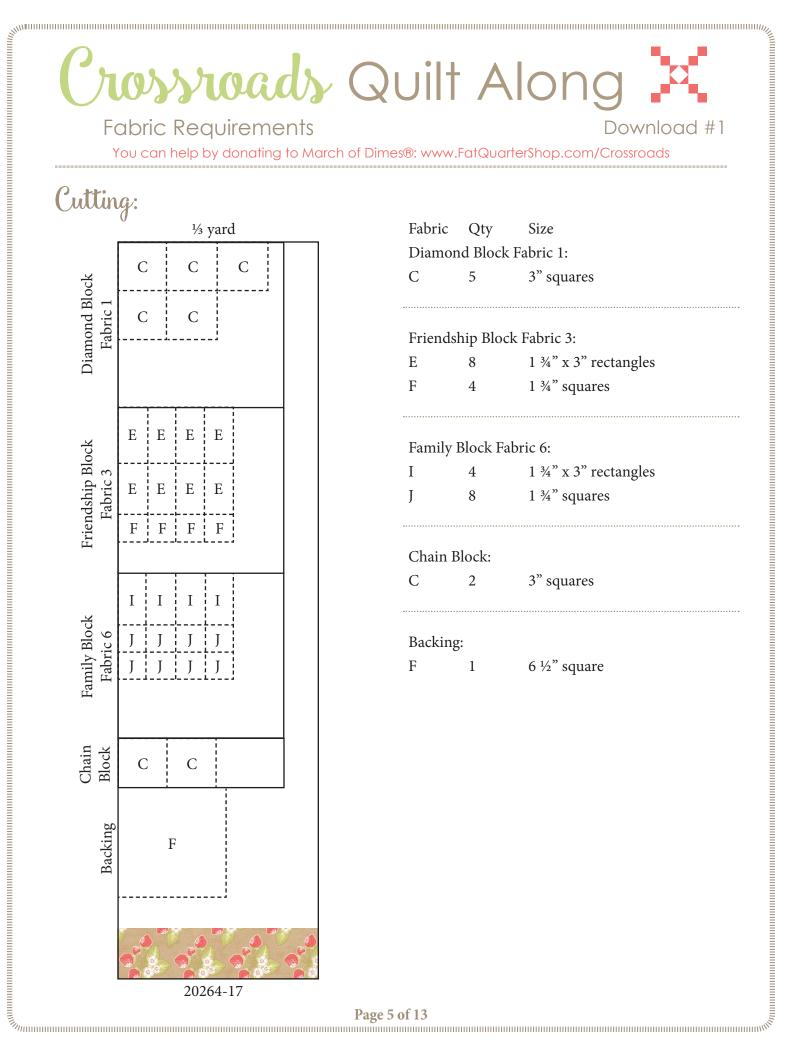




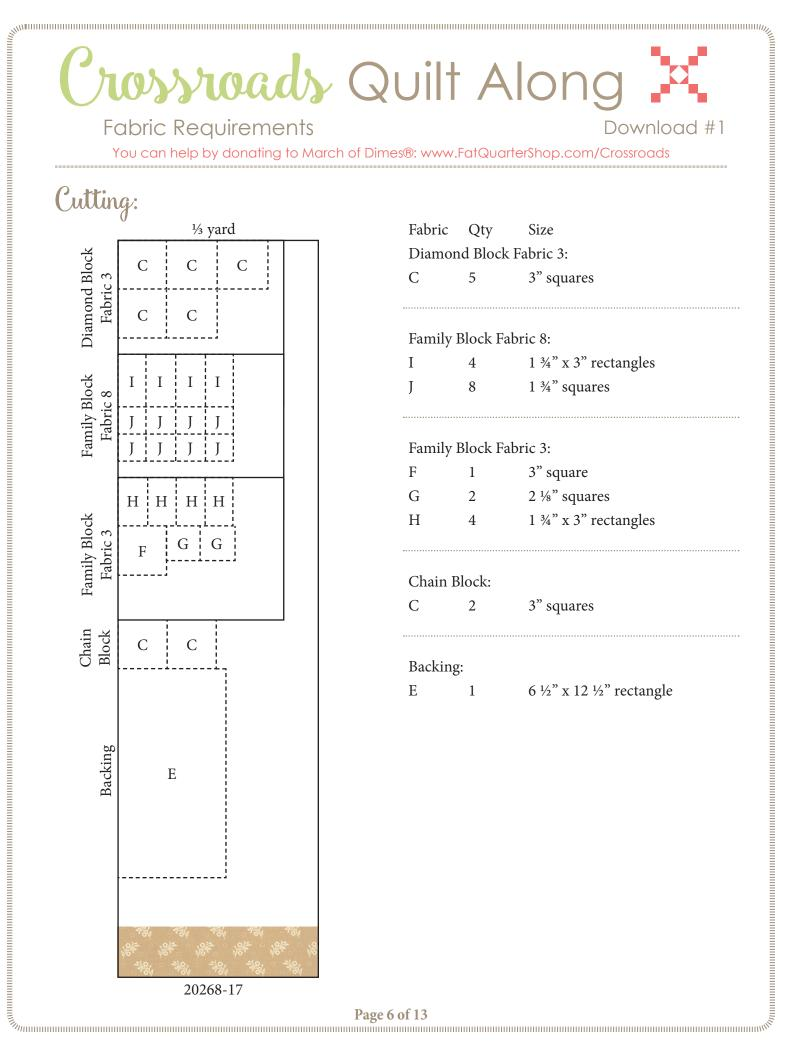


Fabric	Qty	Size
House Block Fabric 1:		
G	1	3" x 4" rectangle
Н	2	2 ¼" x 3 ½" rectangles
I	1	2" x 5 ½" rectangle
J	1	2" x 4" rectangle
K	1	2" x 3 ½" rectangle
L	1	1½" square
M	2	1 ¼" x 2" rectangles
N	3	1" x 1 ½" rectangles

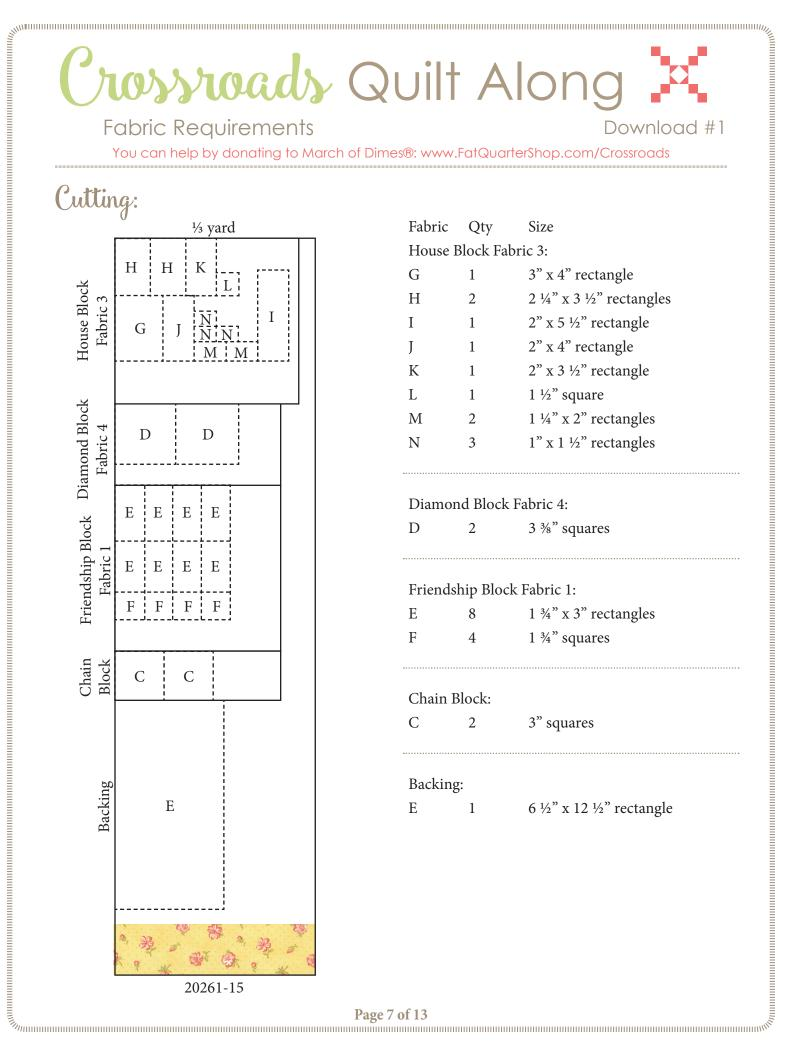






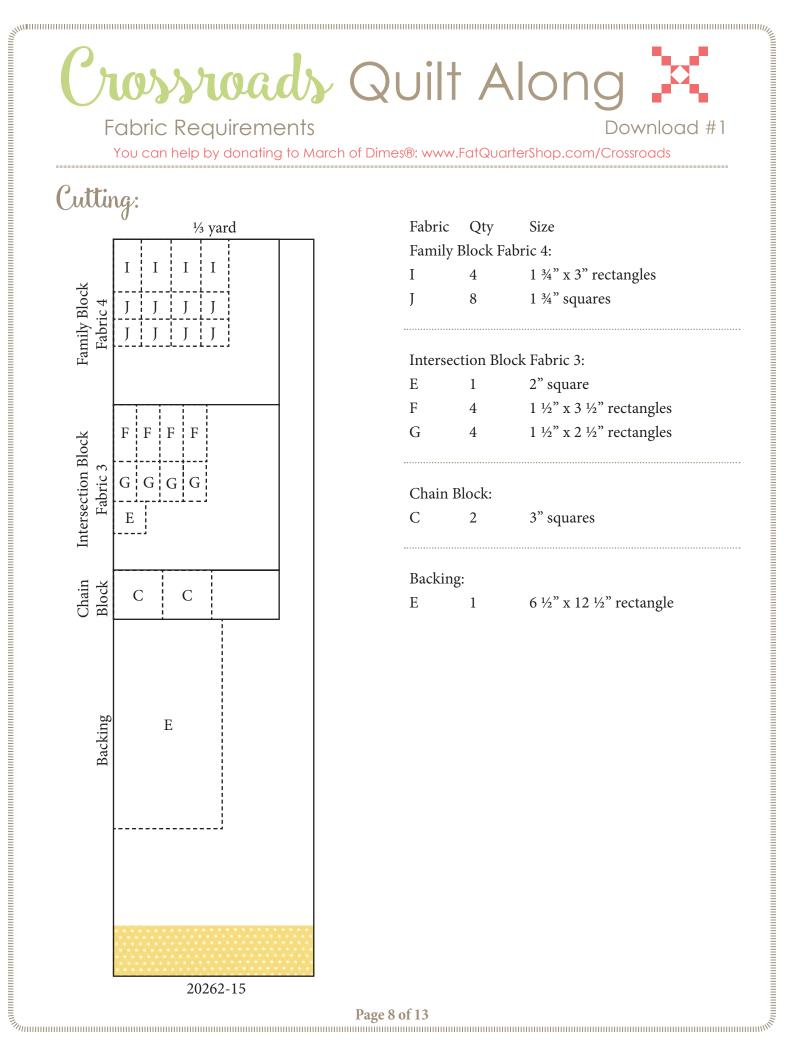






Fabric	Qty	Size
House E	Block Fab	ric 3:
G	1	3" x 4" rectangle
Н	2	2 1/4" x 3 1/2" rectangles
I	1	2" x 5 ½" rectangle
J	1	2" x 4" rectangle
K	1	2" x 3 ½" rectangle
L	1	1½" square
M	2	1 ¼" x 2" rectangles
N	3	1" x 1 ½" rectangles

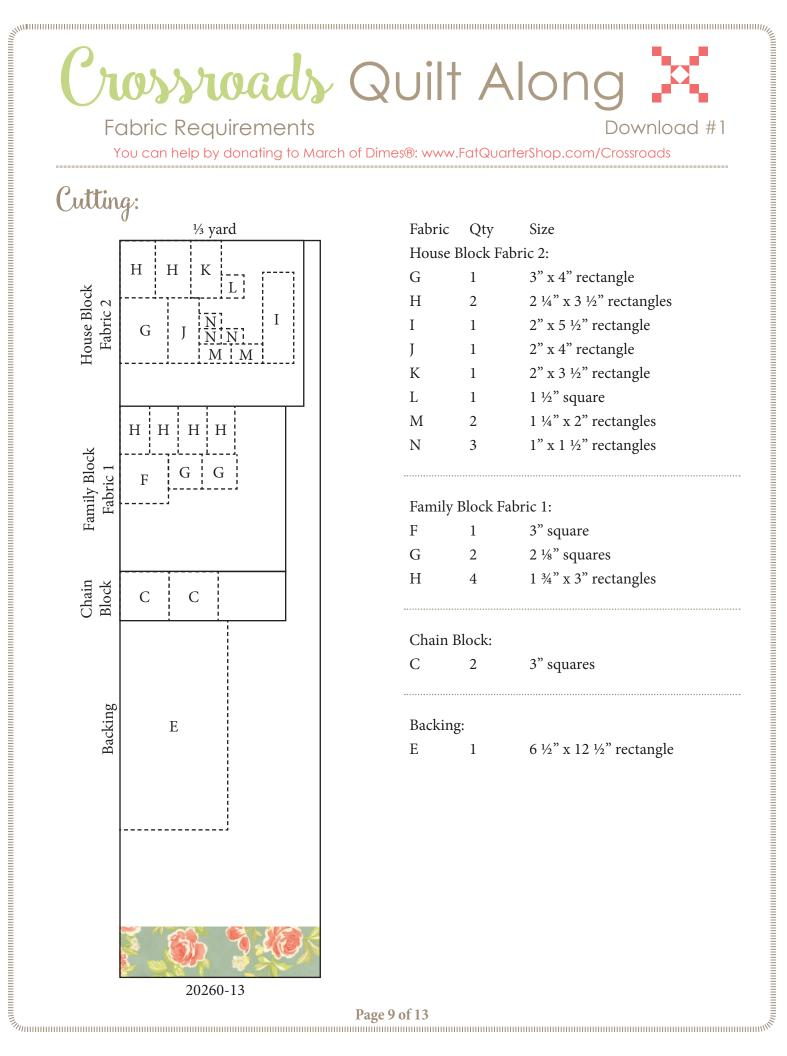




Fabric	Qty	Size
Family 1	Block Fa	bric 4:
I	4	1 ¾" x 3" rectan

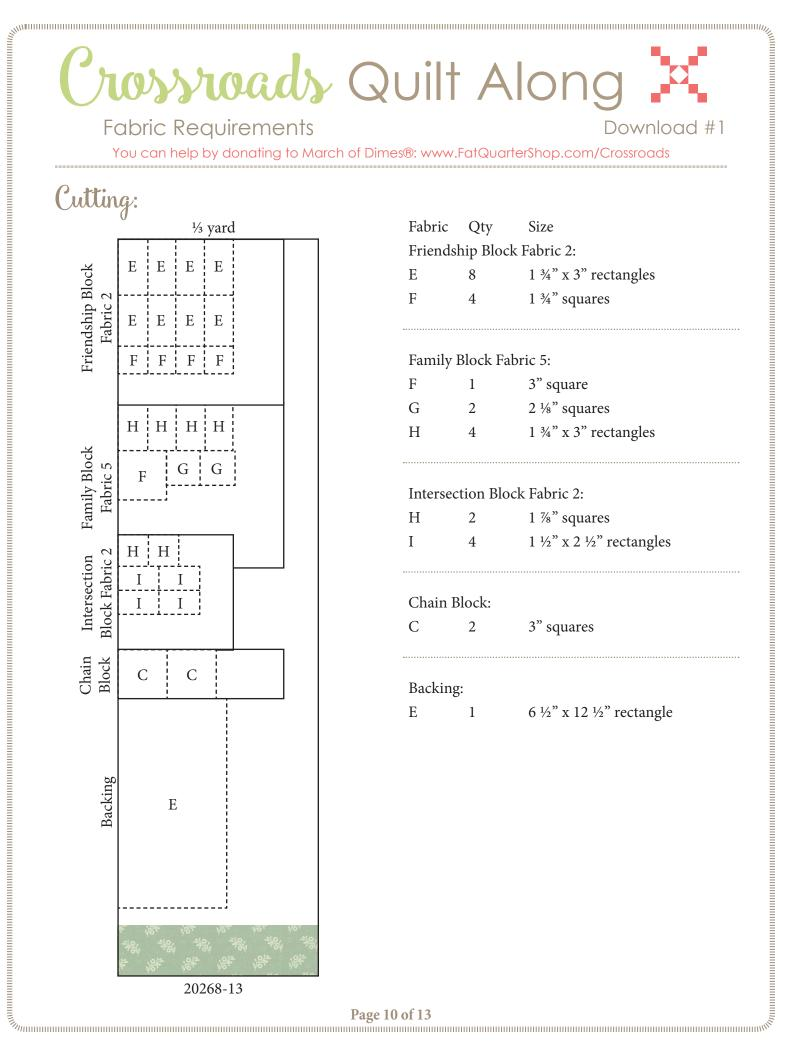
E	1	2" square
F	4	1 ½" x 3 ½" rectangles
G	4	1 ½" x 2 ½" rectangles





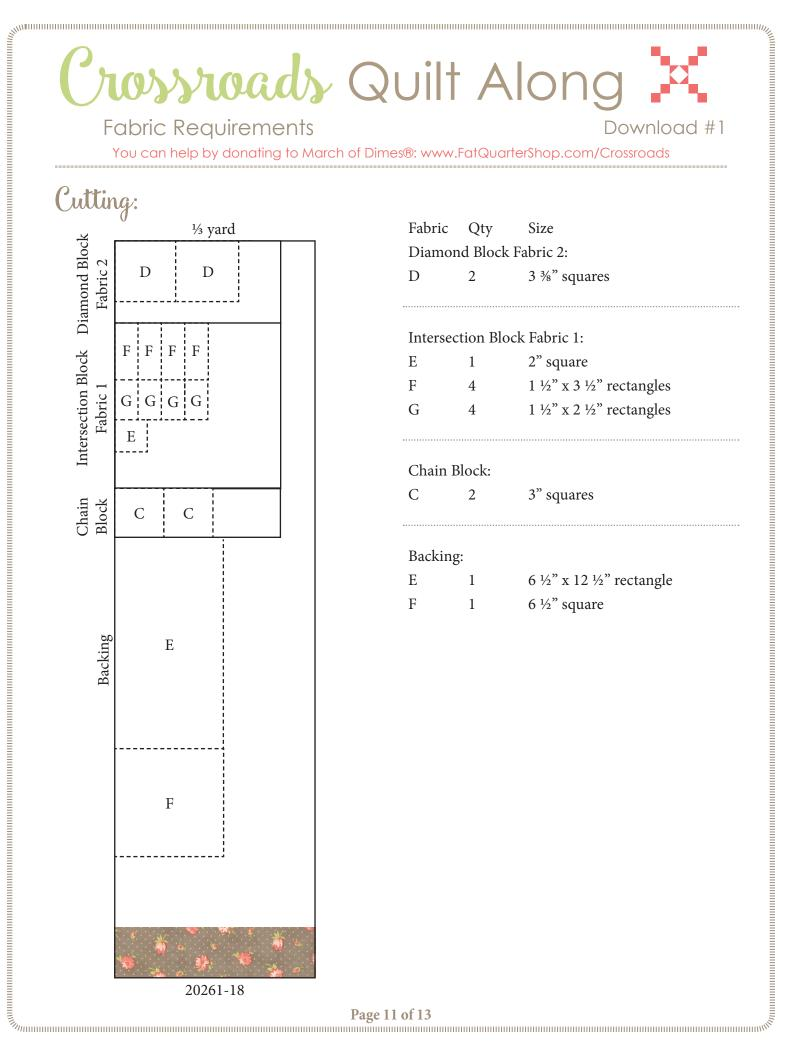
Fabric	Qty	Size
House I	Block Fab	ric 2:
G	1	3" x 4" rectangle
Н	2	2 ¼" x 3 ½" rectangles
I	1	2" x 5 ½" rectangle
J	1	2" x 4" rectangle
K	1	2" x 3 ½" rectangle
L	1	1 ½" square
M	2	1 ¼" x 2" rectangles
N	3	1" x 1 ½" rectangles



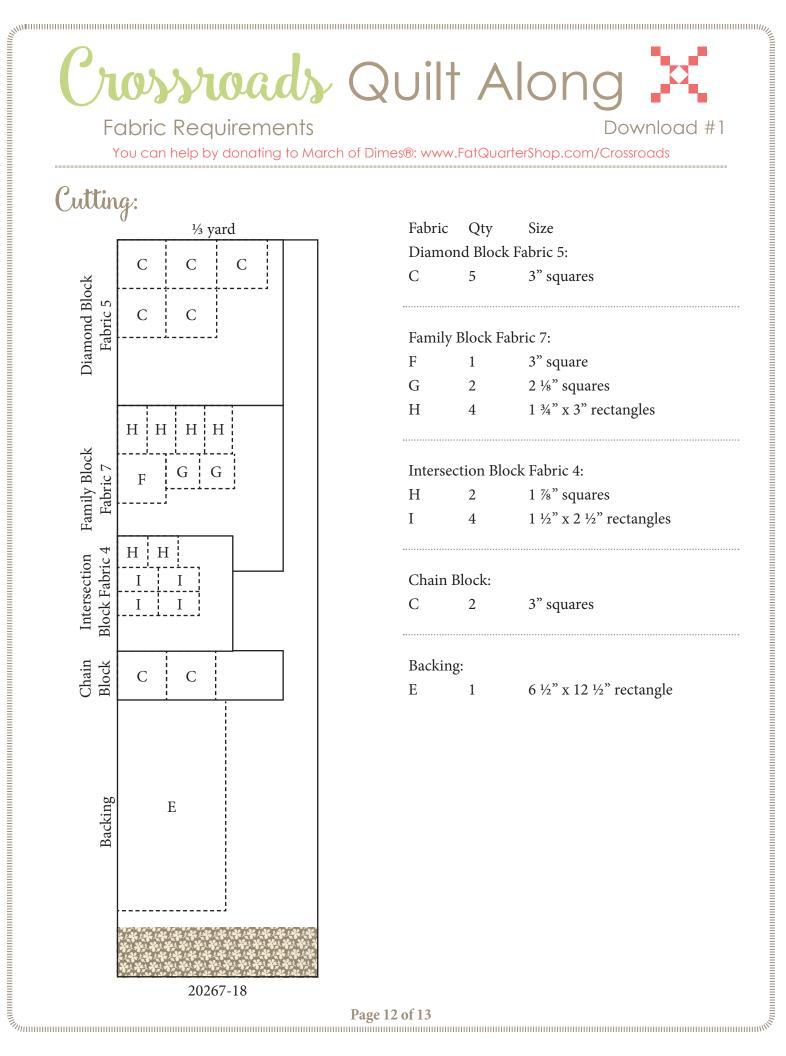


Fabric	Qty	Size
Friends	hip Bloc	k Fabric 2:









Crossroads Quilt Along

Fabric Requirements

Download #1

You can help by donating to March of Dimes®: www.FatQuarterShop.com/Crossroads

Crossroads Quitt Along Download Schedule:

Download #2: House Block February 15, 2016

Download #3: Diamond Block March 15, 2016

Download #4: Friendship Block April 15, 2016

Download #5: Family Block May 15, 2016

Download #6: Intersection Block June 15, 2016

Download #7: Chain Block July 15, 2016

Download #8: Finishing August 15, 2016

Download #9: Pieced Backing September 15, 2016

Visit www.FatQuarterShop.com/Crossroads each month for the latest Crossroads Quilt Along pattern download!