

ossroads Quilt Alor Download #2

House Block: unfinished 8"

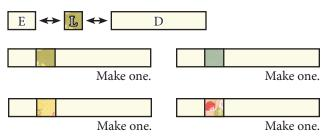
You can help by donating to March of Dimes®: www.FatQuarterShop.com/Crossroads

Use ¼" seams and press as arrows indicate throughout.

Assemble one Fabric E rectangle, one Fabric L square and one Fabric D rectangle.

Chimney Unit should measure 1 1/2" x 8".

Make four total.



On the wrong side of a Fabric K rectangle, mark a dot 2" up from the bottom left corner.

Draw a line from the bottom right corner to the dot.







With right sides facing, layer a marked Fabric K rectangle with a Fabric A rectangle.

Stitch on the drawn line and trim ¹/₄" away from the seam.

Shingle Unit should measure 2" x 4 ¹/₂".

Make four total.







Make one.

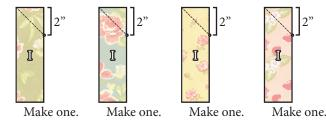


Make one.



On the wrong side of a Fabric I rectangle, mark a dot 2" down from the top right corner.

Draw a line from the top left corner to the dot.

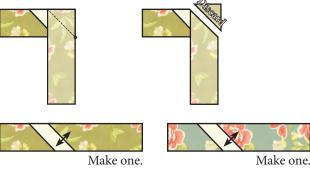


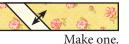
With right sides facing, layer a marked Fabric I rectangle with a matching Shingle Unit.

Stitch on the drawn line and trim 1/4" away from the seam.

Partial Roof Unit should measure 2" x 8".

Make four total.





Make one.

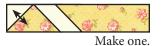
Make one.

<section-header><section-header><section-header><section-header><section-header><section-header><section-header><section-header><complex-block><text><text><text><text><text><text><text><text><text><text><text><text>







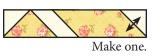




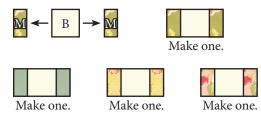










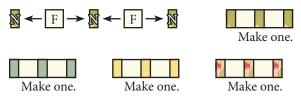












<section-header><section-header><section-header><section-header><complex-block><complex-block><text><text><text><text><text>

