

ossroads Quilt Alor Download #7

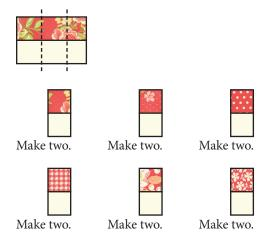
Chain Block: unfinished 8"

You can help by donating to March of Dimes®: www.FatQuarterShop.com/Crossroads

Subcut each Short Chain Strip Set into two 1 ³/₄" x 3" rectangles.

Chain Unit should measure 1 ³/₄" x 3".

Make twelve total.



Assemble two different Chain Units.

Fabric placement is intended to be scrappy.

Chain Four Patch Unit should measure 3" x 3".

Make seventy-two.





Draw a diagonal line on the wrong side of the Fabric E squares.

With right sides facing, layer a Fabric E square on one corner of a Fabric C square.

Stitch on the drawn line and trim ¹/₄" away from the seam.





Make eighteen.

Repeat on the remaining corners of the Fabric C square. Fabric placement is intended to be scrappy.

Square in a Square Unit should measure 3" x 3".

Make eighteen.

Two Fabric C squares will not be used.



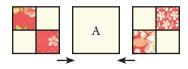


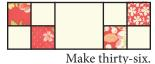
Make eighteen.

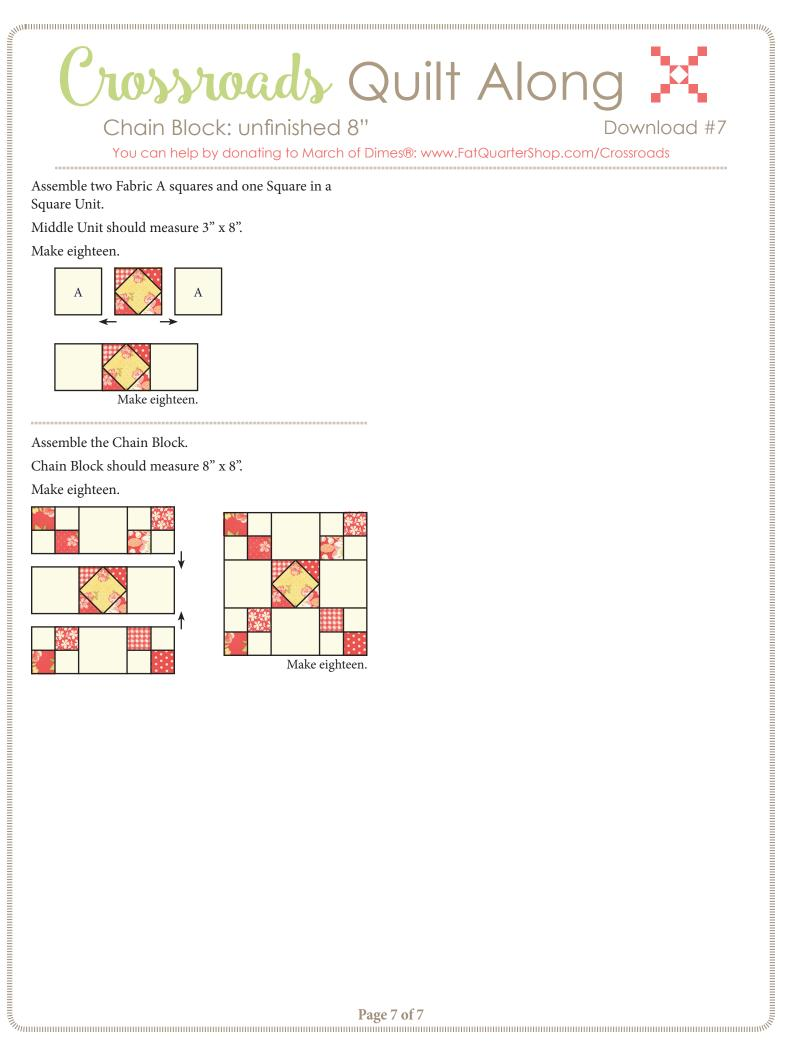
Assemble two different Chain Four Patch Units and one Fabric A square.

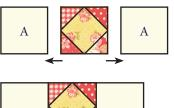
Top and Bottom Unit should measure 3" x 8".

Make thirty-six.

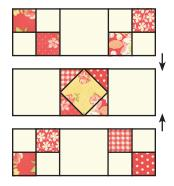












*		
	\bigcirc	

Malza sightage		