



# rossroads Quilt Along



You can help by donating to March of Dimes®: www.FatQuarterShop.com/Crossroads

Use ¼" seams and press as arrows indicate throughout.

Assemble one Fabric C square, one Fabric F square and one Fabric B rectangle.

Corner Unit should measure 12 1/2" x 12 1/2".

Make four.





Draw a diagonal line on the wrong side of the Fabric D squares.

With right sides facing, layer a Fabric D square on one end of a Fabric E rectangle.

Stitch on the drawn line and trim 1/4" away from the seam.





Make eight.

Repeat on the opposite end of the Fabric E rectangle. Flying Geese Unit should measure 6 ½" x 12 ½". Make eight.





Assemble two Flying Geese Units.

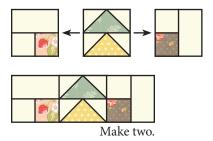
Double Geese Unit should measure 12 ½" x 12 ½".

Make four.





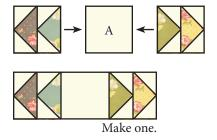
Assemble two Corner Units and one Double Geese Unit. Top and Bottom Unit should measure 12 ½" x 36 ½". Make two.



Assemble two Double Geese Units and the Fabric A square.

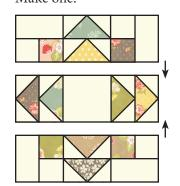
Middle Unit should measure 12 1/2" x 36 1/2".

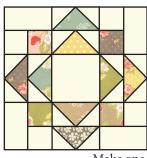
Make one.



Assemble the Pieced Backing Block.

Pieced Backing Block should measure 36 ½" x 36 ½". Make one.





Make one.

