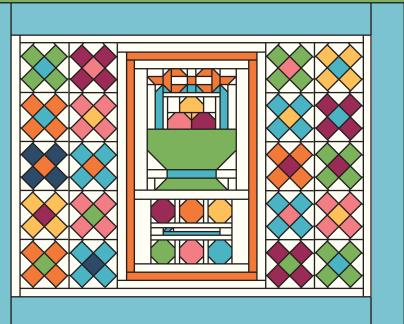
GG Squared Companion Sheet (Mama's Crochet Quilt)

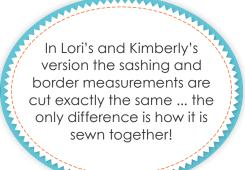
Download Four - Finishing the Quilt

Lori's Version

Finished Size: 52 ¹/₂" x 40 ¹/₂"



Cutting In	structions:
From 5/8 yard o	of white background fabric:
- Cut 2	2 1/2" x 8 1/2" rectangles
- Cut 2	2" x 15 1/2" strips
- Cut 3	1 ½" x 14 ½" strips
- Cut 2	1 ½" x 28 ½" strips (second borders)
- Cut 2	1 ½" x 18 ½" strips (second borders)
- Cut 2	1 ½" x 42 ½" strips (fourth borders)
- Cut 2	1 ½" x 32 ½" strips (fourth borders)
From ¹ / ₄ yard	l of fabric for first border:
- Cut 2	1 ½" x 26 ½" strips
- Cut 2	1 1/2" x 16 1/2" strips
From 1 yard	d of fabric for fifth border:
- Cut 5	4 ½" x width of fabric strips
From 5/8 VO	rd of binding fabric:
- Cut 6	2 ½" x width of fabric strips
From 3 ¹ / ₂	yards of backing fabric:
- Cut 2	25 ¾" x 62 ½" rectangles

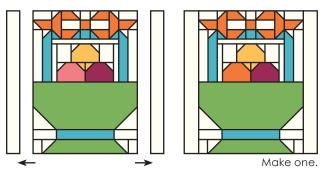


Quilt Center:

Assemble two 2" x 15 $\frac{1}{2}$ " white background strips and the Filled Basket Block.

Bordered Basket Block Unit should measure 14 $\frac{1}{2}$ " x 15 $\frac{1}{2}$ ".

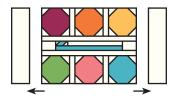
Make one.



Assemble two 2 ½" x 8 ½" white background rectangles and the Yarn and Crochet Hook Block.

Bordered Yarn and Crochet Hook Block Unit should measure 8 $\frac{1}{2}$ " x 14 $\frac{1}{2}$ ".

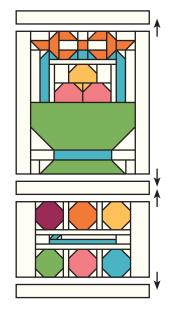
Make one.

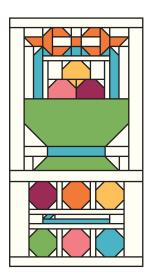




Assemble three 1 $\frac{1}{2}$ " x 14 $\frac{1}{2}$ " white background strips, the Bordered Basket Block Unit and the Bordered Yarn and Crochet Hook Block Unit.

Quilt Center should measure 14 1/2" x 26 1/2".

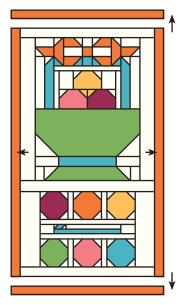




First Border:

Attach side first borders using the 1 $^{1}\!\!/_{2}$ " x 26 $^{1}\!\!/_{2}$ " scrappy strips.

Attach top and bottom first borders using the 1 $\frac{1}{2}$ " x 16 $\frac{1}{2}$ " scrappy strips.

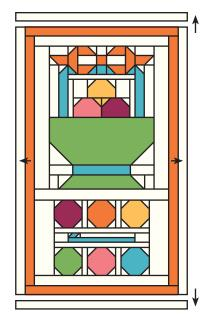


Second Border:

Attach side second borders using the 1 $^{1}\!\!/_{2}"$ x 28 $^{1}\!\!/_{2}"$ white background strips.

Attach top and bottom second borders using the 1 $\frac{1}{2}$ " x 18 $\frac{1}{2}$ " white background strips.

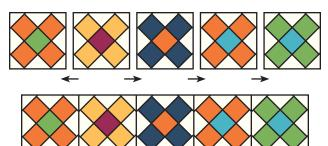
Bordered Quilt Center should measure $18 \frac{1}{2}$ " x 30 $\frac{1}{2}$ ".



Third Border:

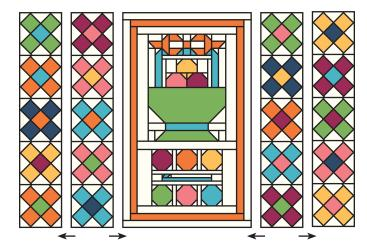
Assemble five Mama Blocks.

Third Border Strip should measure 6 $^{1\!\!/}_{2}$ " x 30 $^{1\!\!/}_{2}$ ". Make four.



Make four.

Assemble four Third Border Strips and the Bordered Quilt Center.

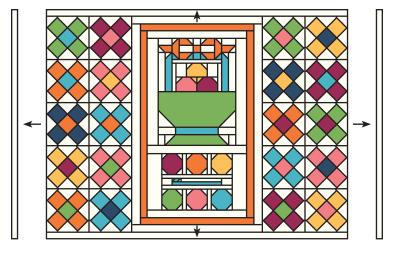


GG Squared Companion Sheet (Mama's Crochet Quilt)

Fourth Border:

Attach top and bottom fourth borders using the 1 $\frac{1}{2}$ " x 42 $\frac{1}{2}$ " white background strips.

Attach side fourth borders using the 1 $^{1}\!\!/\!\!/''$ x 32 $^{1}\!\!/\!\!/''$ white background strips.



Fifth Border:

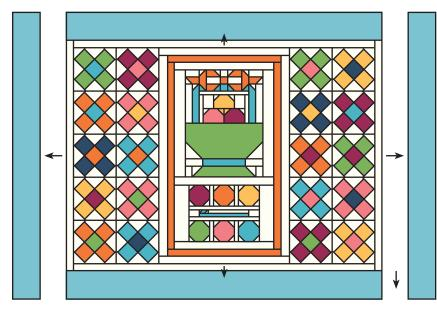
Piece the 4 ½" fifth border strips end to end. Subcut into:

2 - 4 1/2" x 44 1/2" strips

2 - 4 1/2" x 40 1/2" strips

Attach top and bottom fifth borders using the 4 1/2" x 44 1/2" strips.

Attach side fifth borders using the 4 1/2" x 40 1/2" strips.



Finishing:

Piece the 2 $\frac{1}{2}$ " x width of fabric binding strips end to end for binding. Quilt and bind as desired.