







Fabrics A & B 55023-38

Fabrics C & D 55023-34 55071-30

Fabrics C & D 55071-36





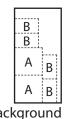
Fabrics C & D


55111-49

## Cutting:

5" Block

Background from 6 Jolly Bar rectangles cut:	Α	2 - 2 %" squares (12 total)
	В	4 - 1 ½" x 2 ½" rectangles (24 total)
Print from 6 Jolly Bar rectangles cut:	С	2 - 2 %" squares (12 total)
	D	1 - 1 ½" square (6 total)





Use 1/4" seams and press as arrows indicate throughout.

## Block Assembly:

Draw a diagonal line on the wrong side of the Fabric A squares.

With right sides facing, layer a Fabric A square with a Fabric C square.

Stitch ¼" from each side of the drawn line.

Cut apart on the marked line.

Half Square Triangle Unit should measure 2 1/2" x 2 1/2".





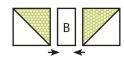


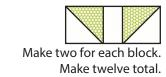
Make four for each block. Make twenty-four total.

Assemble two matching Half Square Triangle Units and one Fabric B rectangle.

\*\*\*\*\*\*\*\*\*\*

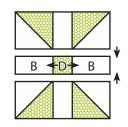
Panes Unit should measure 2 1/2" x 5 1/2".

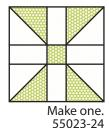


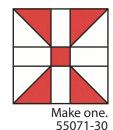


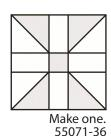
Assemble Block.

Diamond Panes Block should measure 5 1/2" x 5 1/2".

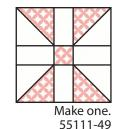


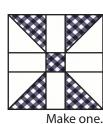












55124-37



