

Star & Cross - Block #4



Tahrice D & E





Fabrics A, B & C 55023-38

Fabrics D & E 55023-34

Fabrics D & E 55037-32

Fabrics D & E 55037-37







Fabrics D & E 55071-39


Fabrics D & E 55111-46

Fabrics D & 55124-31

Cutting:

5" Block

Background from 6 Jolly Bar rectangles cut:	Α	4 - 1 %" squares (24 total)
	В	1 - 1 ½" x 3 ½" rectangle (6 total)
	С	6 - 1 ½" squares (36 total)
Print	D	4 - 1 %" squares (24 total)
from 6 Jolly Bar rectangles cut:	Е	8 - 1 ½" squares (48 total)





background

Use 1/4" seams and press as arrows indicate throughout.

Block Assembly:

Draw a diagonal line on the wrong side of the Fabric A squares.

With right sides facing, layer a Fabric A square with a Fabric D square.

Stitch ¼" from each side of the drawn line.

Cut apart on the marked line.

Half Square Triangle Unit should measure 1 ½" x 1 ½".





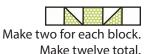


Make eight for each block. Make forty-eight total.

Assemble two Fabric C squares, two matching Half Square Triangle Units and one matching Fabric E square.

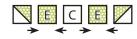
Outer Star Unit should measure 1 ½" x 5 ½".





Assemble two matching Half Square Triangle Units, two matching Fabric E squares and one Fabric C square.

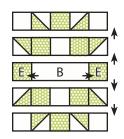
Inner Star Unit should measure 1 ½" x 5 ½".

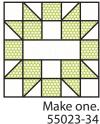


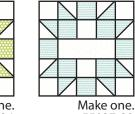


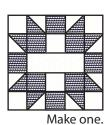
Assemble Block.

Star & Cross Block should measure 5 1/2" x 5 1/2".

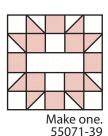


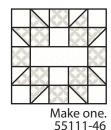


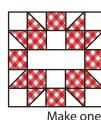




Make one. 55037-32







55037-37

Make one. 55124-31





Copyright 2017 Fat Quarter Shop, LLC. All rights reserved. Duplication of any kind is prohibited.

This pattern may be used for personal purposes only and may not be reproduced without the express written permission from the Fat Quarter Shop.