

Block Eleven ^{12 ½" x 16 ½"} Sail Away

You can help by donating to St. Jude Children's Research Hospital®: www.FatQuarterShop.com/Snapshots

Snapshots Quilt Along Quilt Kits available.

Cutting:		
A	1 - 7 ½" square	
В	1 - 4 ½" x 8 ½" rectangle	55105-14
С	2 - 2 ½" squares	
D	1 - 1 ½" x 12 ½" rectangle	
Е	1 - 1 ½" x 12 ½" rectangle	
F	1 - 4 ½" x 8 ½" rectangle	5100-11
G	1 - 3 ½" x 12 ½" rectangle	55100-13
Н	4 - 2 ½" x 7 ½" rectangles 🐼 🚮	55107-14
I	4 - 1 ½" x 7 ½" rectangles	55108-12

Use ¼" seams and press as arrows indicate throughout.

Mark a dot 4 ½" over from the bottom right corner on the wrong side of the Fabric F rectangle.

Draw a line from the top right corner to the dot.



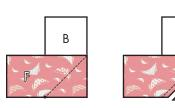
With right sides facing, layer the marked Fabric F rectangle with the Fabric B rectangle.

Pay close attention to the direction of the sailboats.

Stitch on the drawn line and trim ¼" away from the seam.

Left Sail Unit should measure 4 ½" x 12 ½".

Make one.

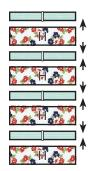




Make one

Assemble four Fabric I rectangles and four Fabric H rectangles. Partial Right Sail Unit should measure $7 \frac{1}{2}$ " x $12 \frac{1}{2}$ ".

Make one.





Make one.



Block Eleven 12 ½ x 16 ½ Sail Away

You can help by donating to St. Jude Children's Research Hospital®: www.FatQuarterShop.com/Snapshots

Draw a diagonal line on the wrong side of the Fabric A square.

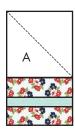
With right sides facing, layer the Fabric A square on the top end of the Partial Right Sail Unit.

Pay close attention to unit placement.

Stitch on the drawn line and trim ¼" away from the seam.

Right Sail Unit should measure 7 ½" x 12 ½".

Make one.



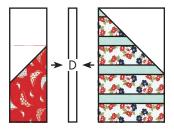


Make one

Assemble the Left Sail Unit, the Fabric D rectangle and the Right Sail Unit.

Top Sailboat Unit should measure 12 ½" x 12 ½".

Make one.





Make one.

Draw a diagonal line on the wrong side of the Fabric C squares.

With right sides facing, layer a Fabric C square on the bottom left corner the Fabric G rectangle.

Stitch on the drawn line and trim ¼" away from the seam.





Make one

Repeat on the bottom right corner of the Fabric G rectangle. Bottom Sailboat Unit should measure 3 $\frac{1}{2}$ " x 12 $\frac{1}{2}$ ". Make one.





Make one.

Assemble the Sail Away Block.

Sail Away Block should measure 12 ½" x 16 ½".

