

Wishes Quilt Along Block Seven - Court House Lawn









Fabrics A, B & C Fabric D 5338-16

Fabric F 5537-13

Fabric F 5533-22

Fabric F 5531-21

Cutting:

Α	3	4 ¾" squares
В	5	3" squares

Use ¼" seams and press as arrows indicate throughout.

Cut the Fabric A squares on the diagonal twice.



Cut the Fabric C squares on the diagonal once.



Assemble two Fabric B squares and one Fabric D square as

Top/Bottom Nine Patch Unit should measure 3" x 8".

Make two.

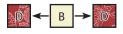




Assemble two Fabric D squares and one Fabric B square as shown.

Middle Nine Patch Unit should measure 3" x 8".

Make one.

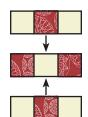




Assemble Nine Patch Unit as shown.

Nine Patch Unit should measure 8" x 8".

Make one.





Assemble one Fabric A triangle and one Fabric F square as shown.

Make eight total.





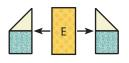




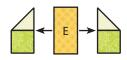


Assemble two Fabric A/F Units and one Fabric E rectangle as shown.

Make four total.









Assemble one Fabric C triangle and one Fabric A/F/E Unit as shown.

Make four total.





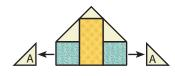


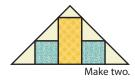


Assemble two Fabric A triangles and one Blue Court House Unit as shown.

Green Court House Corner Unit.

Make two Blue Court House Corner Units.







Central & South Texas

You can help by donating to Make-A-Wish through the Wishes Quilt Along donation page.

1-866-826-2069 www.FatQuarterShop.com www.YouTube.com/FatQuarterShop

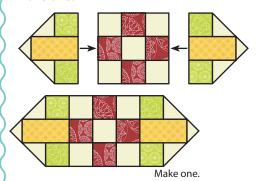




Wishes Quilt Along Block Seven - Court House Lawn

Assemble two Green Court House Corner Units and one Nine Patch Unit as shown.

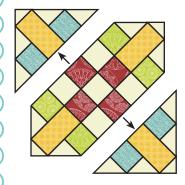
Make one.



Assemble Block Seven as shown.

Block Seven should measure 14 1/2" x 14 1/2".

Make one.







You can help by donating to Make-A-Wish through the Wishes Quilt Along donation page.