
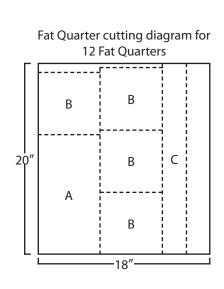
Fat Quarter Cubes Quilt Pattern



Finished Size: 66 1/2" x 87 1/2"



Pat Quester Shop

#CUDESQUILT * #ShOrtCutQUILT 1-866-826-2069 www.FatQuarterShop.com www.YouTube.com/FatQuarterShop

Fabric Requirements

18 Fat Quarters 2 yards background 5 ½ yards backing

cutting

Cut twelve Fat Quarters into:

- 1 6 ¹/₂" x 12 ¹/₂" rectangle 12 total (Fabric A)
- 4 6 1/2" squares 48 total (Fabric B)
- 1 2 ¹/₂" x 20" rectangle 12 total (Fabric C) (binding)

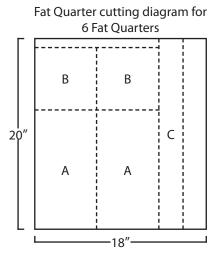
Shortcut Pattern

Cut six Fat Quarters into:

- 2 6 1/2" x 12 1/2" rectangles 12 total (Fabric A)
- 2 6 ¹/₂" squares 12 total (Fabric B)
- 1 2 ¹/₂" x 20" rectangle 6 total (Fabric C) (binding)

Cut background fabric into:

- 8 3 1/2" x 18 1/2" rectangles (Fabric D)
- 14 3 1/2" x width of fabric strips (Fabric E)





1 of 2

Fat Quarter Cubes Quilt Pattern



Use 1/4" seams and press as arrows indicate throughout. Fabric placement is intended to be scrappy.

Block Assembly:

Assemble one Fabric B square and one different Fabric A rectangle.

Outer Cube Unit should measure 6 1/2" x 18 1/2".

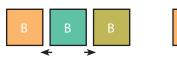
Make twenty-four.

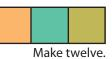


Assemble three different Fabric B squares.

Inner Cube Unit should measure 6 ¹/₂" x 18 ¹/₂".

Make twelve.

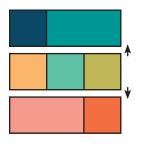





Assemble the Cube Block.

Cube Block should measure 18 1/2" x 18 1/2".

Make twelve.





Quilt Center & Borders :

Piece the Fabric E strips end to end and subcut into:


- 3 3 1/2" x 60 1/2" strips (Sashing E1)
- 2 3 1/2" x 81 1/2" strips (Side Borders E2)
- 2 3 1/2" x 66 1/2" strips (Top and Bottom Borders E3)

Assemble the Quilt Center using the Fabric D rectangles and the Sashing.

Press toward the background.

Attach the Side Borders.

Attach the Top and Bottom Borders.



Finishing:

Piece the Fabric C rectangles end to end on the straight for scrappy binding.

Quilt and bind as desired.

Copyright 2018 Fat Quarter Shop, LLC. All rights reserved. Duplication of any kind is prohibited.

This pattern may be used for personal purposes only and may not be reproduced without the express written permission from the Fat Quarter Shop.

These patterns may not be used for commercial purposes.