Snail Trail Quilt Block

check out our YouTube tutorial



Unfinished size: approximately 12 1/2" x 12 1/2".

Cutting Instructions:

	One Block
Dark Print	1 - 7 ¼" square (A)
	1 - 5 ½" square (B)
	1 - 4 ¼" square (C)
	1 - 2 %" square (D)
Light Print	1 - 7 ¼" square (E)
	1 - 5 ½" square (F)
	1 - 4 ¼" square (G)
	1 - 2 %" square (H)
Background	1 - 7 ¼" square (I)
	1 - 5 ½" square (J)
	1 - 4 ¼" square (K)
	2 - 2 %" squares (L)

Use ¼" *seams* and *press* as arrows indicate throughout.



Assemble two Fabric L squares, one Fabric D square and one Fabric H square. Four Patch Unit should measure 4 ¾" x 4 ¾".







#snailtrailquilt #classicandvintage



Watch our Snail Trail YouTube tutorial for tips on trimming your units.



Copyright 2017 Fat Quarter Shop, LLC. All rights reserved. Duplication of any kind is prohibited.

This pattern may be used for personal purposes only and may not be reproduced without the express written permission from the Fat Quarter Shop. These patterns may not be used for commercial purposes.

1-866-826-2069 www.FatQuarterShop.com www.YouTube.com/FatQuarterShop

Snail Trail Quilt Block

Cut the Fabric C square, the Fabric G square, the Fabric K square, the Fabric B square, the Fabric F square, the Fabric J square, the Fabric A square, the Fabric E square and the Fabric I square on the diagonal once.





Make one.



Make one.



Make two.



Make one.



Make one.



Make two.



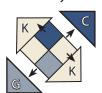




Assemble two Fabric K triangles, the Four Patch Unit, the Fabric C triangle and the Fabric G triangle.

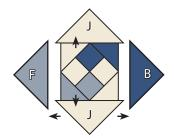
Pay close attention to unit placement.

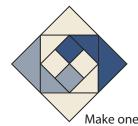
Trim ¼" away from the points. Round One should measure approximately 6 ½" x 6 ½".





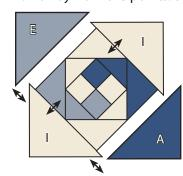
Assemble two Fabric J triangles, the Round One Unit, the Fabric B triangle and the Fabric F triangle. Trim ¼" away from the points. Round Two should measure approximately 9" x 9".






Assemble the Snail Trail Block.

Trim ¼" away from the points. Snail Trail Block should measure approximately 12 ½" x 12 ½".





Make one.