
Jelly Roll Check Quilt Pattern





Finished Size: 60 1/2" x 72 1/2'

Fabric Requirements

Two Merrily Jelly Rolls® or seventy-five 2 ½" x width of fabric strips (Fabric A) 1 ½ yards background fabric (48213-12) 1 ½ yards accent fabric (48213-23) 3 yard binding (48214-23) 4 yards backing (48212-15)

cutting

Cut background fabric into: 30 - 6 ½" squares (Fabric B)

Cut accent fabric into: 30 - 6 1/2" squares (Fabric C)

Cut binding fabric into:

8 - 2 ½" x width of fabric strips (Fabric D)

Notions:

Creative Grids 6 1/2" Quilting Ruler #CGR6





#jellyrollcheckquilt • #shortcutquilt

1-866-826-2069 www.FatQuarterShop.com www.YouTube.com/FatQuarterShop

Piecing Instructions

Use ¼" seams and press as arrows indicate throughout.

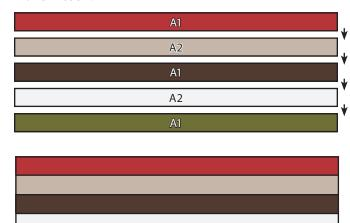
Divide your Fabric A strips into forty-five dark strips (A1) and thirty light strips (A2).

Check Block

Assemble three dark Fabric A1 strips and two light Fabric A2 strips, alternating dark and light.

Check Strip Set should measure 10 1/2" x 42".

Make fifteen.



Make fifteen.

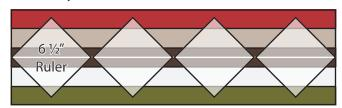
Folding the Check Strip in half lengthwise, finger press a crease in the center of the Check Strip Set.

Using the Creative Grids 6 $\frac{1}{2}$ " Quilting Ruler, align the center of the ruler with the crease.

Subcut each Check Strip Set into four Check Blocks.

Check Block should measure 6 ½" x 6 ½".

Make sixty.



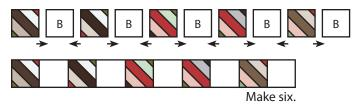


Jelly Roll Check Quilt Pattern

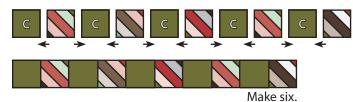
Short Clit Quilt

Check Rows

Assemble five Check Blocks and five Fabric B squares. Background Check Row should measure 6 $\frac{1}{2}$ " x 60 $\frac{1}{2}$ ". Make six.




Assemble five Fabric C squares and five Check Blocks. Accent Check Row should measure 6 ½" x 60 ½". Make six.



Quiet Center

Assemble the Quilt Center.

Quilt Center should measure 60 1/2" x 72 1/2".



Finishing

Piece the Fabric D strips end to end for binding. Quilt and bind as desired.

Copyright 2017 Fat Quarter Shop, LLC. All rights reserved. Duplication of any kind is prohibited.

This pattern may be used for personal purposes only and may not be reproduced without the express written permission from the Fat Quarter Shop. These patterns may not be used for commercial purposes.

2 of 2