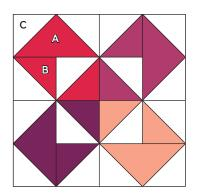
## 🔁 🗶 🎛 💥 💢 Jolly Bar 4 Quilt Along 💥 💥 🎛 💥 🛱

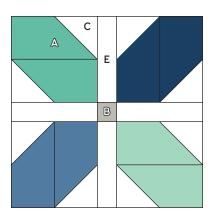
## Week Seven - Festoon & Double Dutch Blocks

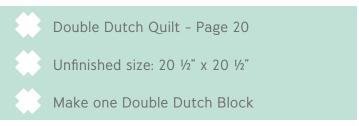




## Cutting Instructions

cutting instructions.
Eight Jolly Bar rectangles (8 - 5" x 10" rectangles) (four matching sets)
From 4 rectangles cut:
1 (A)
From 4 rectangles cut:
2 (B)
Background
16 (C)





## **Cutting Instructions:**

3
Nine Jolly Bar rectangles (9 - 5" x 10" rectangles)
From 8 rectangles (four matching sets) cut:
1 (A)
From 1 rectangle cut:
1 (B)
Background
8 (C)
4 (E)

Complete block cutting and instructions can be found in the The Jolly Bar Book Vol. 4.

Copyright 2023 Fat Quarter Shop, LLC. All rights reserved. Duplication of any kind is prohibited.















































