# Patchwork Quilt Along

# Mother's Own - Block #12

Fabrics A & B
55023-38


Fabrics C & D
55023-32

Fabrics C & D
55037-31

Fabrics C & D
55037-37


Fabrics C & D
55071-36

Fabrics C & D
55111-49

Fabrics C & D
55124-34

## Cutting:

5" Block

| | | |
|---|---|---|
| Background *from 6 Jolly Bar rectangles cut:* | A | 4 - 1 ½" x 2 ½" rectangles (24 total) |
| | B | 4 - 1 ½" squares (24 total) |
| Print *from 6 Jolly Bar rectangles cut:* | C | 4 - 1 ½" x 2 ½" rectangles (24 total) |
| | D | 5 - 1 ½" squares (30 total) |

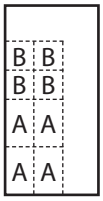

Background

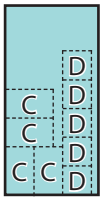

Print

Use ¼" seams and press as arrows indicate throughout.

## Block Assembly:

Assemble one Fabric B square and one Fabric D square.

Partial Corner Unit should measure 1 ½" x 2 ½".

Make four for each block.
Make twenty-four total.

Assemble the Partial Corner Unit and one matching Fabric C rectangle.

Corner Unit should measure 2 ½" x 2 ½".

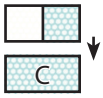

Make four for each block.
Make twenty-four total.

Assemble two matching Corner Units and one Fabric A rectangle.

Mother's Own Outer Unit should measure 2 ½" x 5 ½".

Make two for each block.
Make twelve total.

Assemble Block.

Mother's Own Block should measure 5 ½" x 5 ½".

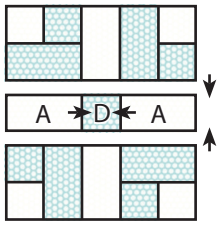



Make one.
55023-32

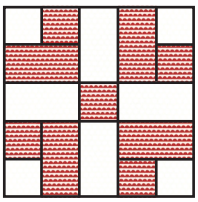
Make one.
55037-31


Make one.
55037-37


Make one.
55071-36


Make one.
55111-49


Make one.
55124-34

Copyright 2017 Fat Quarter Shop, LLC. All rights reserved. Duplication of any kind is prohibited.

This pattern may be used for personal purposes only and may not be reproduced without the express written permission from the Fat Quarter Shop.

These patterns may not be used for commercial purposes.

1-866-826-2069
www.FatQuarterShop.com
www.YouTube.com/FatQuarterShop

Make-A-Wish Central & South Texas