

## Grandmother's Choice - Block #9







Fabrics A & B 55023-38

Fabrics C & D 55023-36

Fabrics C & D 55037-39

Fabrics C & D 55071-35

55071-37

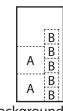





## Cutting:

5" Block

Background	Α	2 - 2 %" squares (12 total)
from 6 Jolly Bar rectangles cut:	В	5 - 1 ½" squares (30 total)
Print	С	4 - 1 %" squares (24 total)
from 6 Jolly Bar rectangles cut:	D	4 - 1 ½" x 2 ½" rectangles (24 total)





Use 1/4" seams and press as arrows indicate throughout.

## Block Assembly:

Cut the Fabric A squares on the diagonal once.





Make four for each block. Make twenty-four total.

Cut the Fabric C squares on the diagonal once.



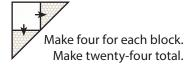


Make eight for each block. Make forty-eight total.

Assemble one Fabric B square and two matching Fabric C triangles.

Make the Partial Corner Unit.





Assemble one Partial Corner Unit and one Fabric A triangle.

\*\*\*\*\*

Corner Unit should measure 2 1/2" x 2 1/2".



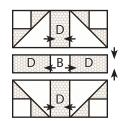


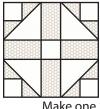
Make four for each block. Make twenty-four total.

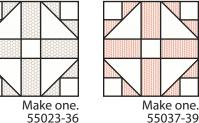
Assemble Block.

Grandmother's Choice Block should measure 5 1/2" x 5 1/2".

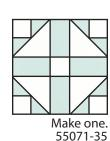
\*\*\*\*\*\*











Make one.

55071-37



Make one. 55111-44

Make one. 55124-31



