
Layer Cake Checkmate Quilt Pattern





Finished Size: 66 1/2" x 84 1/2"

Fabric Requirements

Two Wool & Needle IV Flannels Layer Cakes or forty-eight 10" squares (twenty-four light and twenty-four dark)

1 % yards border (1190-14F)

% yard binding (1192-11F)

5 1/4 yards backing (1192-24F)

cutting

Cut each 10" dark square into:

1 - 9 1/2" square - 24 total (Fabric A)

Cut each 10" light square into:

4 - 5" squares - 96 total (Fabric B)

Cut border fabric into:

8 - 6 ½" x width of fabric strips (Fabric C)

Cut binding fabric into:

9 - 2 ½" x width of fabric strips (Fabric D)

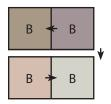
Block Assembly

Use 1/4" seams and press as arrows indicate throughout.

Assemble four Fabric B squares.

Checkered Block should measure 9 1/2" x 9 1/2".

Make twenty-four.





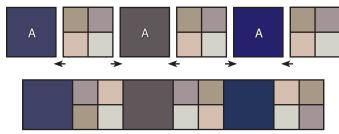
Make twenty-four.

Quilt Rows

Assemble three Fabric A squares and three Checkered Blocks.

Checkmate Row should measure 9 1/2" x 54 1/2".

Make eight.



Make eight.






Layer Cake Checkmate Quilt Pattern

Quilt Center

Assemble the Quilt Center.

Quilt Center should measure 54 1/2" x 72 1/2".




Borders

Piece the Fabric C strips end to end and subcut into:

- 2 6 1/2" x 72 1/2" strips (C1 Side Borders)
- 2 6 ½" x 66 ½" strips (C2 Top and Bottom Borders)

Attach Side Borders.

Attach Top and Bottom Borders.



Finishing

Piece the Fabric D strips end to end for binding. Ouilt and bind as desired.

 $Copyright\ 2016\ Fat\ Quarter\ Shop,\ LLC.\ All\ rights\ reserved.\ Duplication\ of\ any\ kind\ is\ prohibited.$ This pattern may be used for personal purposes only and may not be reproduced without the express written permission from the Fat Quarter Shop.

These patterns may not be used for commercial purposes.